



3CTN Reporting Portal User Training - Milestones & Deliverables

2022



Account Activation

- Bookmark this link: https://edge-canada.ca/
- Login using the name and password provided to you

Forgot Password?

- Click on FORGOTTEN YOUR PASSWORD? Follow the on-screen prompts on the login screen and answer any security questions to reset your access.
- If you are still unable to access your account, please contact your Local Administrator.



M&D Reporting

Using EDGE site attributes Every 6 months



3CTN Reporting: Y9 (April 2022 – Mar 2023)

Reporting Obligations	Frequency		2022 Onwards Platform
Milestones and Deliverables	Semi-annually	MS Word	3CTN PORTAL

To Report M&Ds:

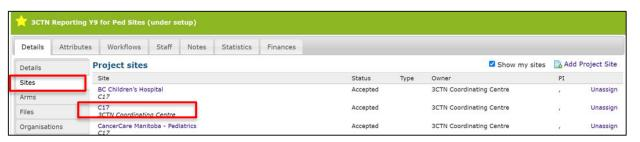
Go to the "3CTN Reporting Y9 for Peds Sites" or "3CTN Reporting Y9 for Adult Sites"



3CTN Reporting Y9 for Ped Sites 📆 Download Summary PDF 🛮 🥱 View audit Transfer ownership B Delete project Project details Details Field Identifiers Edit Sites 22154 EDGE ID: Owned by: 3CTN Coordinating Centre Arms **Short Title:** 3CTN Reporting Y9 for Ped Sites Local Project Files Reference: 3CTN Reporting Y9 for Ped Sites for April 1, 2022 to March 2023 Organisations 3CTN Reporting Y9 for Ped Sites for April 1, 2022 to March 2023 Geographical scope Edit Collaborators Lead country: Visibility: Public KPIs Scope: Participation: Settings Project type: Patient import Participants Edit Type of Trial: Sites management Gender Study Chair: Age Requirements: No age range Planned Start Date has been defined Start Date: Target size:

Then go to the **sites** tab on the left navigation bar select your site



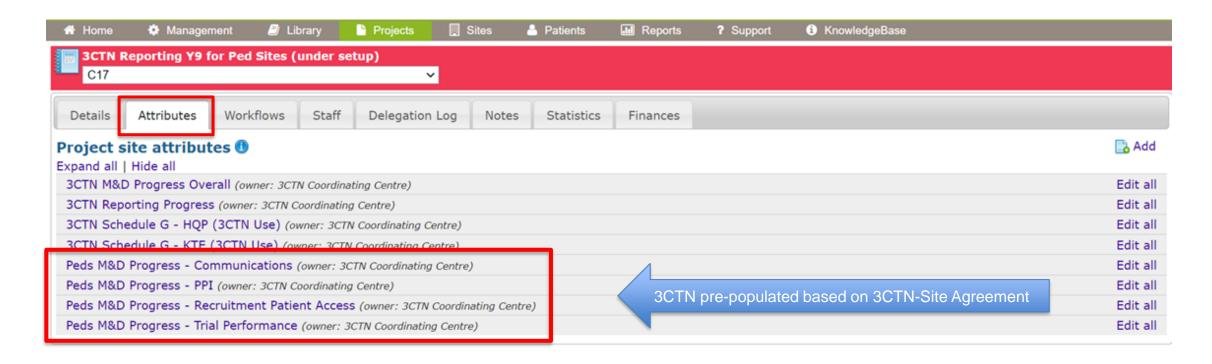




3CTN Reporting – Prefilled information from site M&D

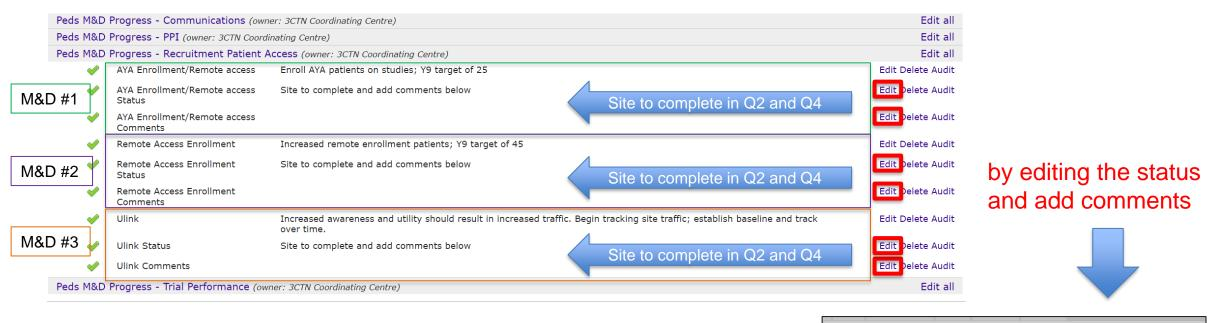
Once at your project site (red banner) click on the "Attributes" tab.

Once in the **Attributes** page you will see all your M&Ds grouped by category, you can click on the category name to expand it and see the fields within.

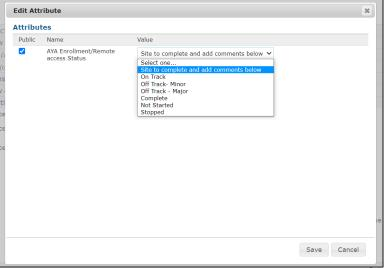




3CTN Reporting – Site to Complete in Q2 and Q4



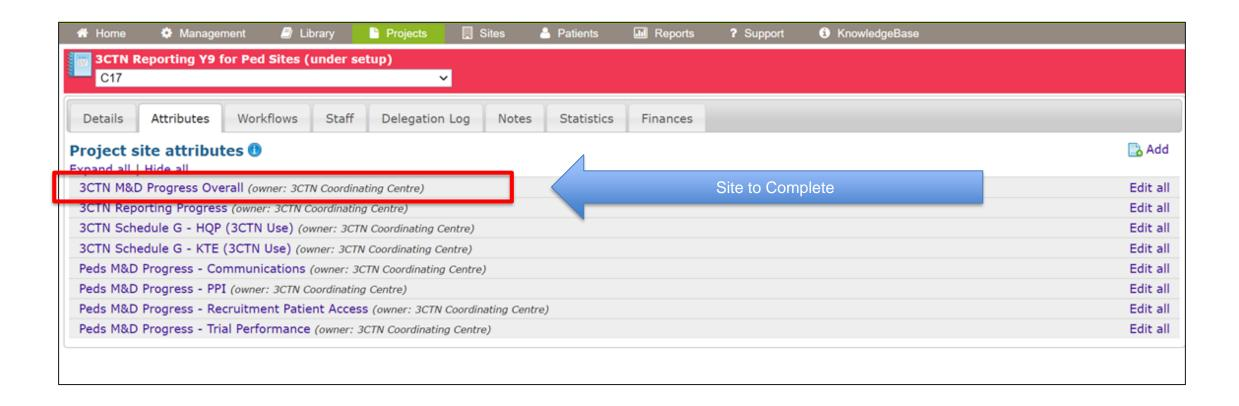
Once the M&D category is expanded, you will be able to update the status and add comments for individual M&Ds by clicking the "**Edit**" button to the right of the status and comments fields.





3CTN Reporting – Site to Complete

Sites will also need to update their overall M&D progress.



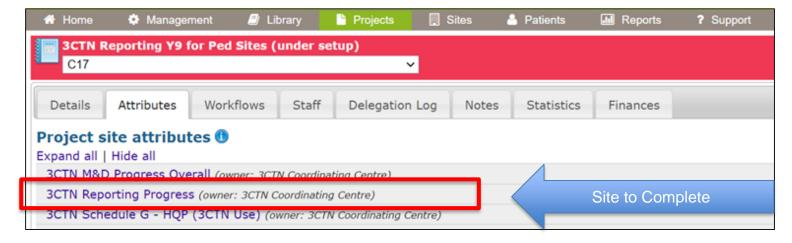


3CTN Reporting – Site to Complete

After updating your M&Ds in EDGE, you will need to confirm that you have completed the process.

On the "Attributes" page expand "3CTN Reporting Progress" and click on "Edit" to the right of the "Completed Q2 Report" (or Q4 if end of year).

Check the "M&D Reported" box and click save. If you have completed your Patient and Trial Activity reporting as well you will need to check those off as well.



Edit Att	ribute		×	
Attributes				
Public	Name	Value		
>	Completed Q2 Report?	Site to select Patient recruitment updated Patient recruitment NA Trial performance key dates updated Trial performance key dates NA AYA and remote access patient file uploaded AYA and remote access patient file NA M&D Reported		



Report	3CTN Contact
Patient RecruitmentTrial Activation Metrics	James Schoales James.Schoales@oicr.on.ca
M&D ProgressFinancialSchedule G KPI	Saher Lalani@oicr.on.ca